## Winter Wonder

KIDchen FUN! Activity Pack



# Welcome to KIDchen Fun!



#### It's WE in 2023!

As a member of Kids Baking Club you are part of the sweetest family! We are all dedicated to inspiring confidence and creativity for our kids, while learning skills for a life time.

Along with your Baking Kits, KIDchen Fun packets give kids activities, crafts, games, and more to do at the kitchen table.

We know the kitchen and the kitchen table is the place where kids love to hang out the most.

We hope you and your kids love the Winter Wonder Fun Pack.

Jill Lodato

Founder of Kids Baking Club





## KIDchen Fun! Printable Packet

Games, crafts, recipes & more!
Print Easy as 1-2-3



Download printable to your computer or laptop (not from your cell phone)



Print at PRINT shop or your printer



Use a scissors to cut designs

Make sure printer is set to 100% & "Fit to Scale"

Create your goodie and attach card/tag to display!

#### **Winter Wonder Includes:**

- Winter Wonder Bucket List
- Tasty Talk at the Table
- Snowman Coloring Page
- Color my Placemat
- Marshmallow Stacking Game
- Wanna Build a Snowman
- Banana Boost Muffins
- Winter Matching Game
- Winter Wonder Search Game
- Penguin Water Bottle Wrap
- Kitchen Help Chart

















### Winter Wonder Bucket List

Bake muffins or cookies **Build a snowman** Walk in the rain Have a family movie & pajama night Make a fort with blankets & sheets Make paper snowflakes to decorate door Make homemade soup & biscuits

**Tasty Talk** 

Questions to ask at the kitchen table.

What is a favorite snowcone flavor?



What is the favorite gift you received during the holidays?

What's your favorite thing to do in the snow?

What is one thing you hope to do in 2023?

What are the three best things about the person sitting to the left of you?


Who is your best friend?

Share why.

What do you like to do when it is very cold outside?



Print placemat. Have fun coloring.

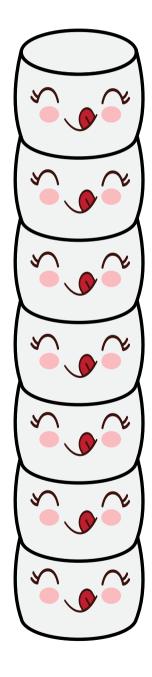


### **Marshmallow Stacking Game**


- 1. You need a bag of marshmallows.
- 2. You need a plate for each person.
- 3. Give each person 10 marshmallows.
- 4. When everyone is ready, each person stacks the marshmallows.
- 5. Whoever stacks the most without falling over, wins.
- 6. Keep practicing and playing.







Draw & Color or Cut out Snowman pieces. Glue onto snowman





## **Banana Boost Muffins**



### Just 3 Ingredients & fun to make!



#### **Makes 8 muffins**


4 ripe bananas

1/2 Cup almond butter, peanut butter, or sunflower butter 1/2 Cup fresh blueberries (or thawed frozen blueberries)

#### Step 1:




Mash 4 bananas in a bowl. Use a fork or your hands.



Step 2:



Stir in 1/2 Cup peanut butter, almond butter, or sunflower butter.



Step 3:



Stir in 1/2 Cup washed blueberries.





Line muffin tin with liners. Scoop 1/2 full. Bake in preheated oven at 350 F for 15 minutes. YUM!







Matching Game. Cut out. Flip over. See who can match the most.




#### 4

## Winter Fun Search









## Family Kichen Chart Write the name of person in charge to help..

	M	T	W	Th	F	S	S
Get out the ingredients							
Help making the meal							
Setting the table							
Clearing the table							
Washing Dishes							
Wiping table & counters							